

Adventure Awaits!

As a Junior Ranger, you will...

EXPLORE the environment around you.

PROTECT our trails and parks for others to enjoy for years to come. LEARN about trails, plants, and wildlife.

Get Your Badge!

- While you don't need to complete every activity in the booklet, try to do as many as you can, as best you can!
- Once you've completed the activities, fill out the certificate on the back of this booklet.
- Have an adult sign your certificate.
- 4 Email a photo of the completed and signed certificate, along with your name and address to:

NOCO_junior_ranger@nps.gov

5

We will mail you your Junior Ranger badge!

Thank You!

The North Country National Scenic Trail Junior Ranger Adventure Guide was produced by the National Park Service with support from the North Country Trail Association and the Government Publishing Office.

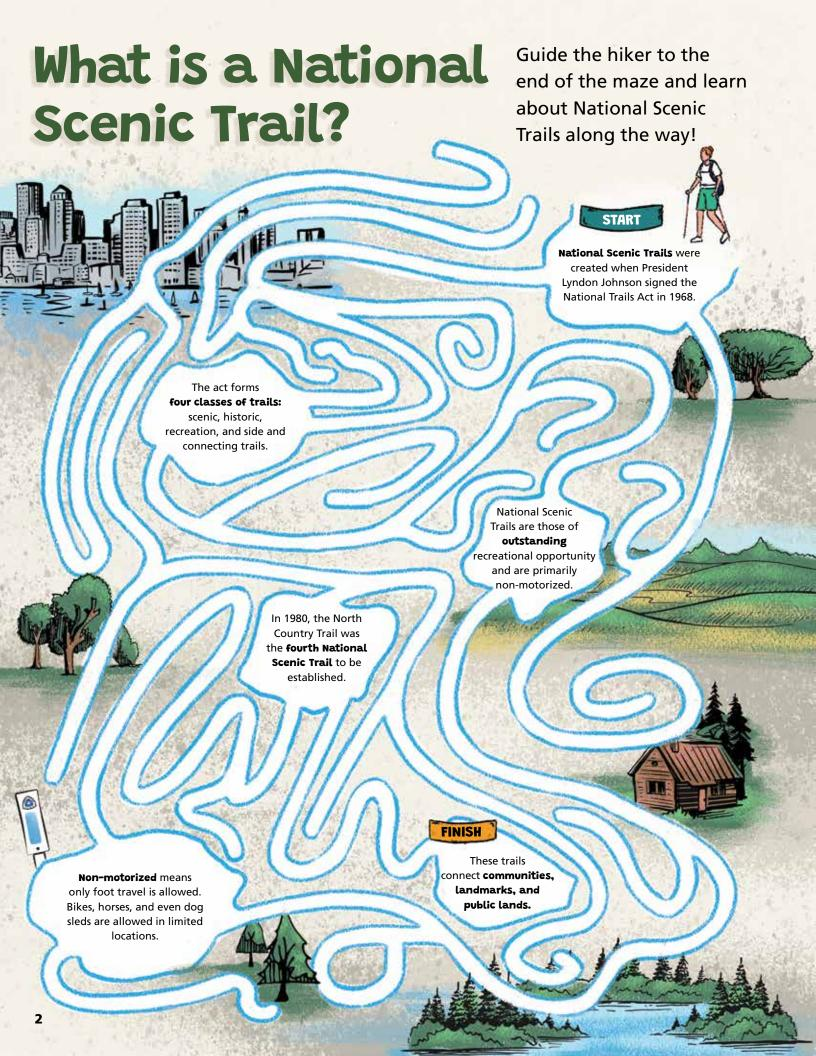


Become a North Country National Scenic Trail

JUNIOR RANGER

Through this program, you can earn a badge to proudly display on your jacket or backpack! Junior Rangers are explorers of the environment around them. They respect plants, animals, and people. By encouraging others to care for the land and its inhabitants as they do, they are stewards.





There are 11 National Scenic Trails in the United States.


These trails showcase our country's spectacular natural resources and beauty. They range in length from 65 to more than 4,800 miles. Looking at the map, use the numbers by each trail to answer the questions below!

Which trail do you live the closest to?

Can you find the North Country Trail?

Which trail is the longest?





Blazes are markings on trees or posts that help hikers know they are on the right path. Blazes are rectangles, about the size of a dollar bill turned vertically. On the North Country Trail, the blazes are bright blue.

In this booklet, find the blazes on each page and then answer these questions.

- Were you able to find at least one blaze on each page?
- How many total blazes did you find in the book?
- What is the meaning of a **double blaze symbol** like the one on the tree at the top right of the page? (Hint: You will often see double blazes on trails that have lots of curves.)
- Sometimes you see a double blaze symbol where the top blaze is on the opposite side, like this one to the right. How does its meaning differ from the double blaze in question 3?
- If you visited the North Country
 Trail, were you able to follow the blue blazes?

 How often did you see one of

these blazes while hiking?

Logos

As you explore the North Country Trail, sometimes referred to as the NCT, you will see three different logos. They are the logos of the National Park Service, the North Country Trail, and the North Country Trail Association.




The **National Park Service** cares for many special places across the country. They make sure these places, like forests and historical sites, are always ready for you to play and learn. What national park sites can you name?



The **North Country Trail** is part of the National Park System, and this is the official symbol for the Trail. When you see that north star, know you are on the longest National Scenic Trail in the country!

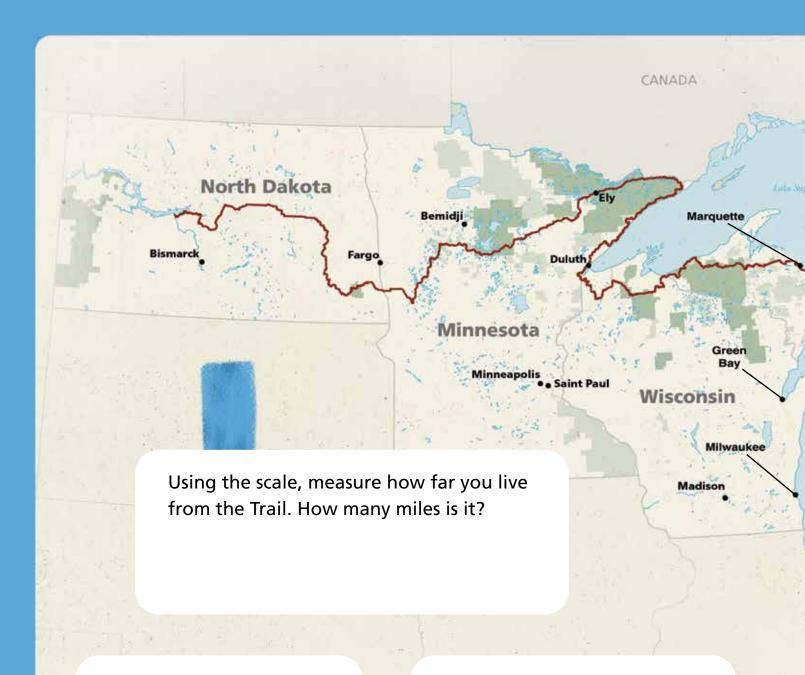


The **North Country Trail Association (NCTA)** is the nonprofit partner of the National Park Service. Together, they build, maintain, protect, and promote the North Country Trail. The NCTA organizes volunteers, builds partnerships, and raises money to keep the Trail in good shape for you.



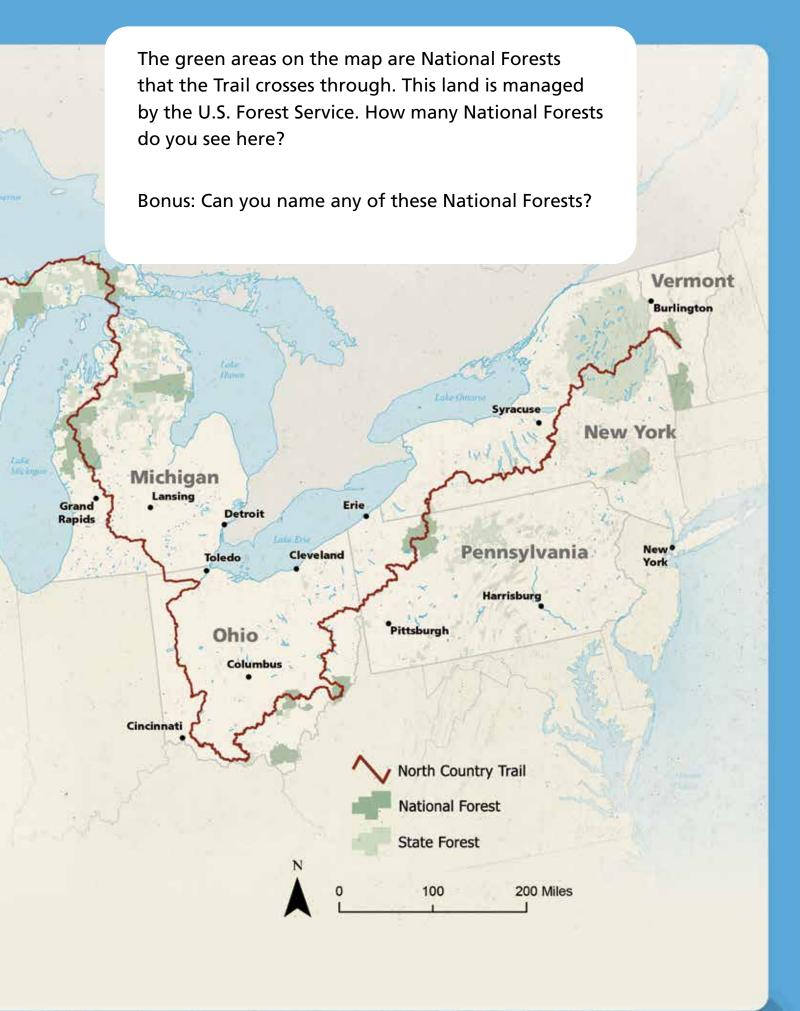
Create a logo that represents you! Draw your logo in the box below.





What part of the Trail would you like to visit?

The North Country Trail is the longest National Scenic Trail in the country. How many states does it go through?





What items should you bring?

Circle the best items to pack for a trail hike.



The Seven Principles of Leave No Trace

When you are on the Trail, take nothing but photos and memories, and leave nothing but footprints.

For each of the seven principles, fill in the blank spaces with the correct word from this list:

Considerate, Trash, Ahead, Wildlife, Camp, Find, Campfire.

1 Plan __ _ _ _ and Prepare



2 Travel and __ _ _ on Durable Surfaces



3 Dispose of __ _ _ _ _ Properly



4 Leave What You __ _ _ _



5 Minimize __ _ _ _ _ _ _ _ _ Impacts



6 Respect __ _ _ _ _ _ _ _



7 Be __ _ _ _ _ _ _ _ _ of Other Visitors



Find Your Way on the North Country Trail

Look at the legend below the map to answer these questions and follow the directions. Trail maps allow us to find our way safely. **Legends** explain the symbols used in a map.

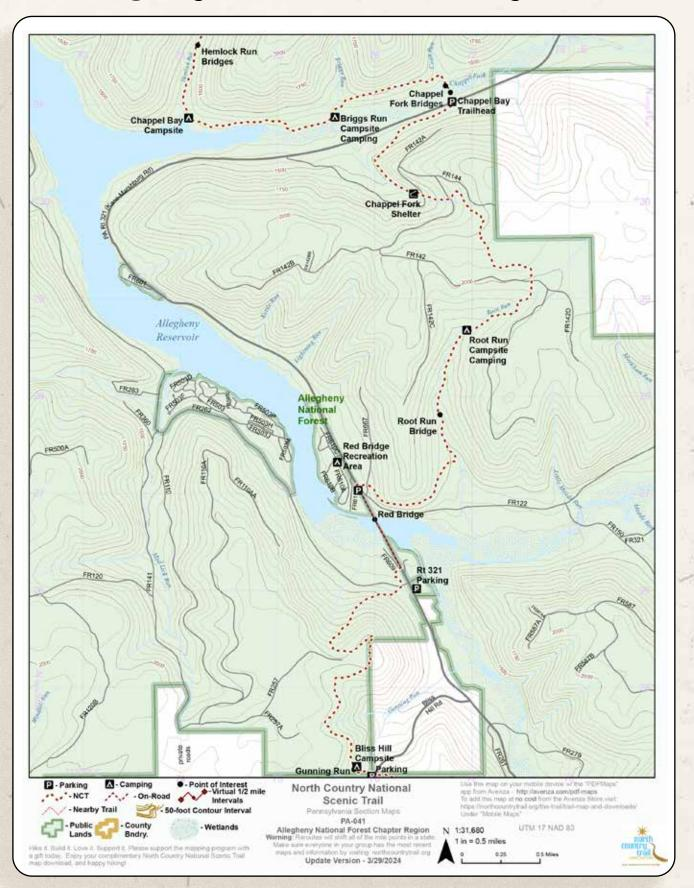
- Circle a campsite on the map.
- **Draw a triangle** around a parking area on the map.
- **Draw a rectangle** around some wetlands.
- A Blue lines or areas on the map are water. **Draw an X** where a creek or river crosses the Trail.
- of elevation, or height, of the landscape as you move from one place to another, and form a long loop. **Find and trace one contour line** that connects from beginning to end.

In questions 5-9, **circle** the correct answers:

- Approximately how many miles would you cover if you hiked from Red Bridge to Chappel Bay Trailhead: 4 or 7 miles?
- In the Allegheny National Forest, is the NCT mostly on **public** or **private** land?
- Are the gray lines on the map railroad tracks or roads?
- The legend tells us that the contour lines on the map are shown at 50 foot intervals.

 This means there is a 50-foot difference in elevation from one line to the next. If the contour lines are close together, does that mean the land is STEEP uphill/downhill, or that the land is generally FLAT?

Allegheny National Forest, Pennsylvania



Sensory Hike

The North Country
Trail travels through
many beautiful
landscapes filled
with diverse plants
and wildlife.



Imagine
you are an
animal. Do you see a
good place for a winter
den? If so, describe it.



Choose three triangles to complete as you hike.



Sit quietly in the forest like a fawn (baby deer). What do you see and hear around you?

Find a
wildflower. Why
do you think some
flowers have a scent?

Listen to
a bird. What do
you think its call or
song says?

Describe the habitat you are inand how it makes
you feel.



MI

Dance like a butterfly



Touch the bark of a tree.

What does it feel like? Can you wrap your arms around the tree?

PA

Listen for some water and describe its sound.



MN



*** Bonus!** What do the initials in the small circles represent?

Making Observations

We learn about our environment through our senses: **sight, sound, smell, and touch.** What are some things you sense along the Trail? Write or draw your answers for each in the boxes.



Look around. What do you see?



Close your eyes. What do you hear?



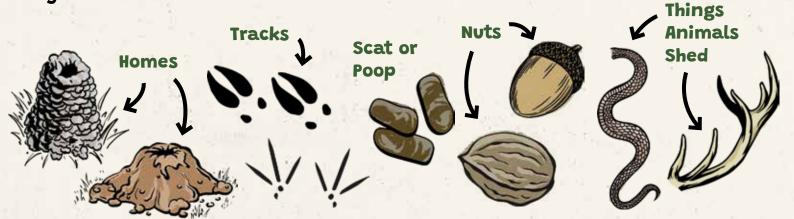
What do you feel with your hands?



Breathe in. What do you smell?

Be a Wildlife Detective

Animals leave evidence of where they have been. If we take time to look, we can see the signs of them everywhere. **Here are a few clues you can look for.**



As you hike and explore the Trail, take note or draw the clues you discover.

Can you figure out who or what these clues came from?

Scavenger Hunt


As you explore the Trail, carefully observe your surroundings to find some of these objects. Check off the ones you find. Remember to leave things where you find them so others can experience them too!



Look out! As you hike, take care to stay away from poison ivy! To recognize poison ivy, remember "leaves of three, let it be" and "hairy vine, no friend of mine."



Volunteers are super important because they help build and take care of the Trail. They need tools and supplies to do this work. **Draw a line to match the item needed to complete each volunteer project.**



New volunteers are always welcome. If you would like to help, please reach out to a North Country Trail Association chapter near you.

Doodle Notes

Write or draw things that interest you as you explore the Trail.



JUNIOR RANGER

As a Junior Ranger, I _______,
promise to respect the history, plants, and wildlife of the North
Country National Scenic Trail. I also pledge to explore, learn,
and protect the environment wherever I go.

Witness Signature: _____ Date: _____







Explore More!

Learn more about the North Country Trail and its partners at www.northcountrytrail.org

To find your next Junior Ranger adventure and earn more badges at parks across the country and online,

visit www.nps.gov/kids